

Hot sizzling summer reminds us of the time,

To break free and bask in the warm sunshine.

There's a burst of activities without minding the scorching heat,

When friends are making merry and relishing the ice cream treat.

So blend enjoyment with learning and introspection,

To fetch glory and attain perfection.

"Intelligence is the ability to adapt"

Knowledge is power and to impart it righteously to our children, we have carefully and meticulously designed the Summer Break Assignment. It aims to create a spirit of enquiry, creativity and sensibility among the learners. It is vital to enable our learners to foster an outlook that helps them explore, discover and rediscover. Summer vacation is the best and fruitful time for learning and nurturing creativity. A variety of fun-filled activities and worksheets are given to be attempted during summer break. The major emphasis is laid on "Learning by doing".

Attempt the assignments neatly and beautify them by providing required illustrations. Summer vacation is the time to learn and enjoy. So spend these holidays creating a nurturing and stimulating environment filled with fun, frolic and learning.

Have an enjoyable Summer Break!

Will meet again on 1st July, 2023.


Class 5

Holiday Homework

विषय- हिंदी

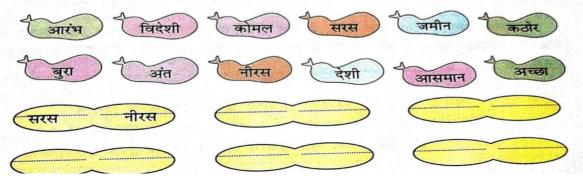
- पाठ्यपुस्तक- पाठ 1 से 3 तक शब्द अर्थ और प्रश्न/ उत्तर याद करो।
- व्याकरण- पर्यायवाची शब्द, अनेक शब्दों के लिए एक शब्द, सूचना लेखन, पाठ-1 और 2 याद करो।
- हिंदी सुलेख पुस्तक- पेज 2 से 15 तक लिखो।
- नोट- दिए गए अभ्यास प्रश्न पत्र एवं क्रिया कलाप को A4 सीट पर कीजिए और एक फाइल में उन्हें संकलित कीजिए।
- अभ्यास प्रश्न पत्र
- 1) विद्यालय में खेल वार्षिकोत्सव की तैयारी पहले की तुलना में अधिक क्यों की जा रही थी ?
- 2) अखिल भारतीय खेल छात्रवृत्ति योजना क्यों बनाई गई?
- 3) द्निया खूबसूरत है फिर भी यहाँ चैन क्यों नहीं है?
- 4) विद्यालय के बच्चे क्यों उत्साहित हैं?
- 5) सागर के मालिक कौन थे और वे क्या देखना चाहते थे?
- 6) मालिक को देखकर सागर किस डर से स्न्न हो गया?
- 7) सागर की किस्मत ने कब और कैसे पलटी खाई?
- 8) छात्रवृत्ति योजना का लाभ प्रतिवर्ष कितने एथलीटों को प्राप्त होगा ?
 - <mark>क्रियाकलाप</mark>
- 1. अनुस्वार युक्त कोई 10 शब्द A4 शीट पर लिखिए (जैसे- रंग)
- 2. ओलंपिक खेलों के चिहन A4 शीट पर बनाइए।
- 3. प्राकृतिक दृश्य का चित्र A4 शीट पर बनाइए।

छ. दिए गए चित्रों के लिए एक-एक मुहावरा लिखिए-





इन गुब्बारों में उलटे अर्थ वाले शब्द इधर-उधर बिखर गए हैं, उन्हें सही ढंग से लिखें।



नीचे दिए गए चित्रों को देखकर उनके लिए एक शब्द लिखें।



अनेक शब्दों का एक शब्द से उरि	वत मिलान करे।
-------------------------------	---------------

of the first in first			
(क) वर्ष में एक बार होने वाला	•	•	कवि
(ख) कविता लिखने वाला	•	•	शाकाहारी
(ग) फल-सब्जी खाने वाला	•	•	लुहार
(घ) किसी से न डरे	•	•	वार्षिक
ंङ) जो लोहे का काम करता है	•	•	निडर

निम्नलिखित शब्दों	के स्त्रीलिंग बनाइए :
वृद्ध	भगवान """"
गुरु	नायक
पुजारी	नर
निम्नलिखित स्त्रीलि	ग शब्दों के पुल्लिंग रूप लिखिए:
बबुआइन	गायिका 🐃 🐪
बुढ़िया	पड़ोसिन """"
मेतानी	विधवा

Subject -English

1.List some ways on A4 size sheet in which someone get over one's fear of something.

Done work according your (rollno:1-14)

- 2. Ask an adult to tell you how to bake a cake or to cook something. Write the recipe and make a note of all the ingredients you need on A4 sheets. (rollno:15-33)
- 3.Make a list of four disabled famous personalities. Paste their pictures in a scrap book and write 6-7 lines about their field from which they belong to.(rollno: 1-14)
- 4. Have you ever heard of Panchatantra? It is a collection of traditional stories. Each story has a moral. Read any one story from the collection. Talk about the story with your friends. Paste and draw pictures related to story and write story on A4 sheet . (**rollno: 15 -33**)
- 5. Make a chart on sentences and its kinds with example on A4 size sheet. (rollno: 1 -14)
- 6. Make a chart of noun and its types with examples on A4 size sheet.(**rollno :15-33**)

7.Do following pages in your English Grammar Book:

Chapter: 6(Number), Page no. 34(A, B, C, D)

Chapter: 7(Gender), Page no. 37(C)

Test paper-1, Page no. 115 (A.B, C, D)

Test paper -2, Page no. 117 (A, C)

- 8.Do fifteen pages of English writing in Cursive Handwriting Book.
- 9. Solve following worksheets:


What Kind of Sentence?

<u>Directions</u>: Read each sentence below. Write if it is a command, question, exclamation, or statement.

1.	Please clean your room before we leave for school.
– 2.	May I please have an ice cream sundae after dinner?
- 3.	We won the candle selling contest!
- 4.	This book about the Gold Rush is my favorite one to read.
- 5.	Why did the television program end so early?
- 6.	Stop! The sink is starting to overflow!
7.	Turn the lights off and go to bed.
8.	I like to eat apples dipped in peanut butter.
– 9.	Is purple the best choice of color for your hair?
10	. Don't put your hand on the stove when it is hot.

Plural Nouns

Fill in the puzzle with the plural form of each word.



www.HaveFunTeaching.com

ACROSS	DOWN
2 Tooth.	1 Man.
7 Wife.	3 Hammer.
8 Snake.	4 Bush.
10 Party.	5 Foot.
12 Leaf.	6 Bench.
13 Box.	9 Girl.
16 House.	11 Story.
17 Finger.	14 Shoe.
19 Knife.	15 Sock.
20 Basket.	18 Goose.

WORD BANK: Baskets, benches, boxes, bushes, feet, fingers, geese, girls, hammers, houses, knives, leaves, men, parties, shoes, snakes, socks, stories, teeth, wives.

Noun Word Search

Circle the noun in each sentence and then highlight it in the word search.

- The balloon flies high. 7. The shirt is red.
- My plate is broken. 8. The car is on.
- The dog is dirty.

 6. She ate a red apple.
- The carpet is soft.

 9. My blue hat is ripped.
- The brown door is open. 10. The pie is too hot.



d	0	9	n	S	b	9	р
0	е	S	r	h	а	†	
0	٧	q	d	i	0	j	а
r	S	С	а	r	р	е	†
n	k	j	р	†	i	r	е
е	С	Z	р	h	е	d	У
b	а	1	1	0	0	n	q
h	r	b	е	†	Z	С	а

Mathematics

- Do the activity given on Page-13 Link and learn (on A-4 size sheet)
- Do the activity given on Page-30.
 Link and learn (Book)
- Do Questions given in
 Time to perform of ch-1,2,3,4 in Holiday Home work notebook.
- Learn tables (2-20)
- Make a butterfly and write Prime and Composite number in separate wings (Number 1-100)

Science Holiday Homework

- * Learn and do written practice of chapter 1,2 and 3 full.
- * Following are the activities(roll no. Wise)

ROLL NO.	ACTIVITY 1	ACTIVITY 2	ACTIVITY 3
1-8	Take a pot with	Write the	Make an
	wide mouth.Fill it	symptoms and	assignment
	with soil and add	preventions of	depicting first aid
	four to five	atleast 5 diseases	provided for some
	seedsin it and	in your scrapbook.	of accidents like
	water it		burns, animal bite,
	well.Observe this		choking and fire .
	for a number of		
	days and record		
	your observation		
	in your notebook.		
9-16	Make an	To make sprouts	Make your own
	assignment on	of green moong	first aid kit in
	types of deficiency	dal . Paste its	which put all the
	diseases and	pictures and its	things and
	symptoms of	method on A-4	medicines which
	those diseases in	size sheet.	are used while
	your scra book.		giving first aid.
17-24	Make an	Write the	Make a report on
	assignment on	symptoms and	the working and
	seed dispersal.	preventions of	equipments of fire

	Mention its various ways with examples and pictures.	atleast 5 communicable diseases on A4 sheet.	stations in your scrapbook
25 and above	Take a potato. Support it in a bottle filled with water with the help of some toothpicks, keep the lower part of the potato immersed in water. Note the observations on A-4 size sheet.	Make an assignment that our body need all the nutrients to be healthy.	Make an assignment on atleast 5 types of injuries and first aid given in the particular injury.

Worksheet-1

Q1. Answer the following questions:
a. Define Germination.
b. What is seed coat ?
c. What is cotyledon ?
d. What are Rabi and kharif crops? Give examples.
Q2. Fill in the blanks:-
a is the process by which living being produce ones own of their own kind.
b. Bryophyllum reproduces from its
d needs to be prepared before sowing seeds.
e and are dicot seeds.
Q3. Tick(v)the correct word:-

- a.(Flowering/ Non flowering) plants reproduce from seeds.
- b. The (seed coat/cotyledon) provides food to the embryo.
- c. The baby plant that has a small root and a small shoot is called (Seedling/ Germination)

			Worksheet-2
Q1. Multiple	e choice	question	s:
a. Food have	e variou	s tha	t keeps us healthy.
. nutrients	ii.com	oonent	iii.substances
b. Which fo	od is ca	lled body	building foods?
.fats	ii. prote	eins	iii.carbohydrates
c. The body	uses	_to store	energy.
.fats	ii.prote	eins	iii. carbohydrate
d. We shoul	d drink	glasses	of water a day.
. 9-10	ii.4-5		iii.6-8
e. Curd and	idlies ar	e good ex	amples of food.
. fermentat	ion i	i.cool	iii.bad
f. Beri-Beri	is cause	d due to c	deficiency of vitamin
. В	ii.	.C	iii.D
g. Vitamin C protect us from.			
. rickets	ii.	scurvy	iii.goitre
Q2. Match the following:-			
1. health		b.provide	es energy
2. protein.		c.defect	or abnormality in the body
3.carbohydr	ates	d.state o	f physical and mental well being

e.help to grow and repair worn out tissues

4. diseases

Worksheet 3

a. Define Dehydrat	ion and sprain.	
b. What can you ap	oply on a burn to reduce pa	nin ?
c. Why does dehyd	dration occur ?	
d. How does chokin	ng occur?	
Q2 Fill in the blanks	::	
a. ORS should be gi	ven in case of	
b. The saliva of anir	nals like dogs, monkeys co	ntains virus of disease called
c. Nose bleeding is	common during	season.

Social studies

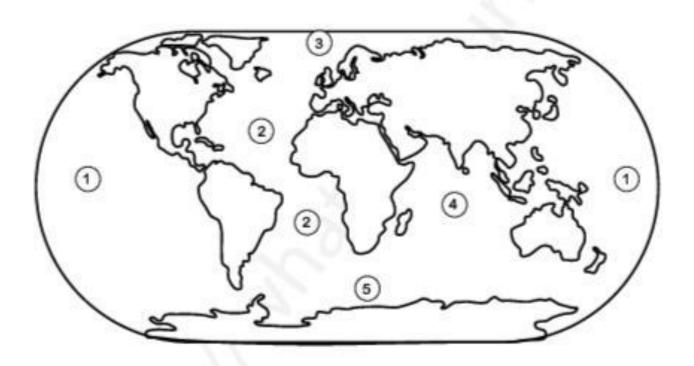
- Learn and Do written practice of chapter 1, 2, 3, 4 and 5.(In holiday homework notebook)
- ART INTEGRATED ACTIVITIES

Q1 Answer the following questions:

- 1 to 18 roll numbers Prepare a model showing heat zones of the Earth.
- 19 to 36 roll numbers Prepare a model of cardinal and sub- directions on the compass.
- Do worksheets given below.

Ocean

a very large expanse of sea

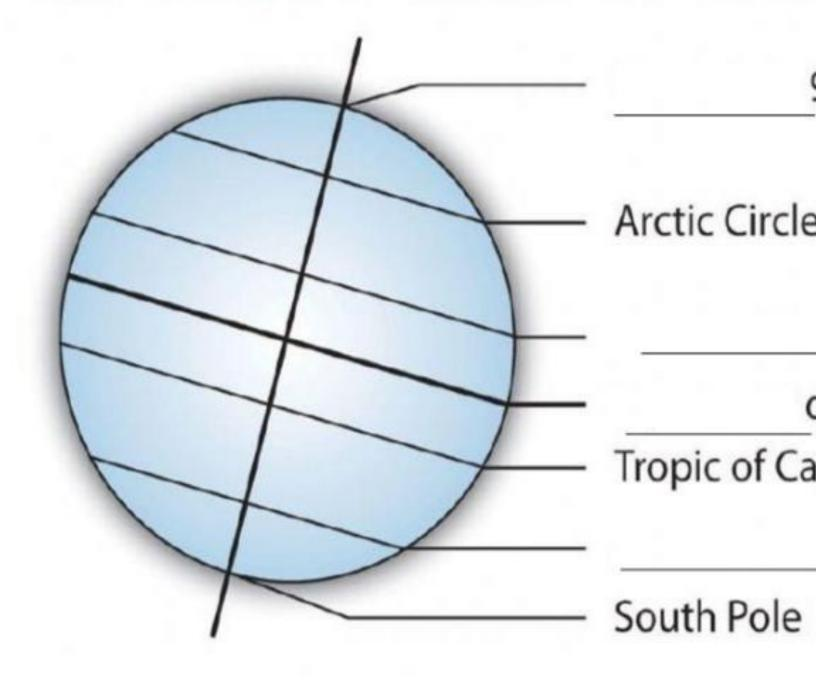


Write down the ocean names and color the above map.

1	4
2	(5)
(3)	

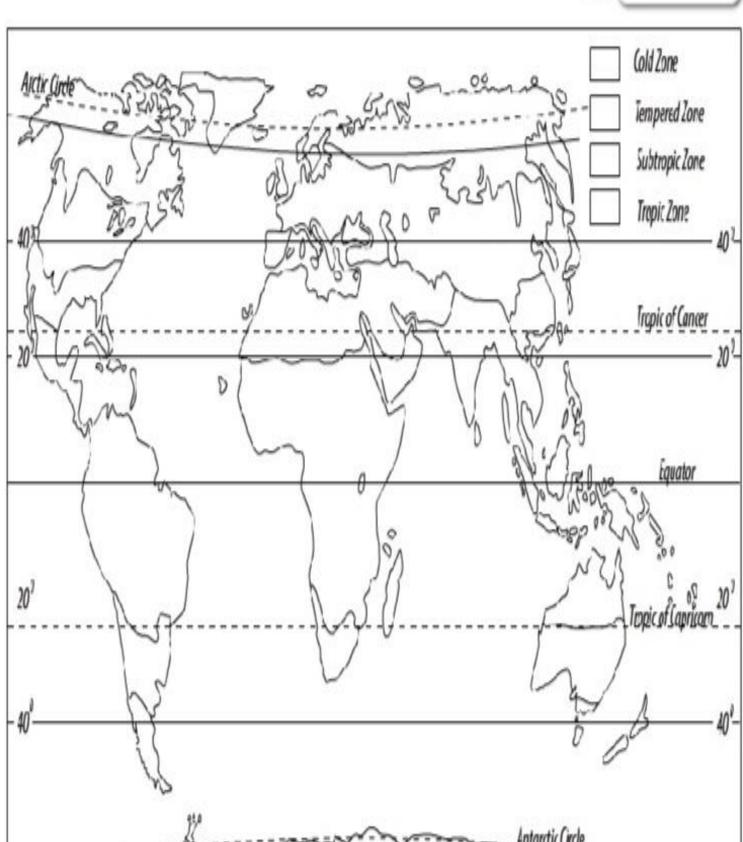
 Below are the important lines of Latitude. I that follow. Each question is worth one point

IMPORTANT LINES OF LAT



Global Climate Zones





** Guess who I am, write my name then my picture number.
1. I am a large and flat land()
2. I am surrounded by water()
3. I am a large body of moving ice(
4. I am the largest body of water on earth(
5. I am a group of small streams join together()
 I am a small body of water formed when water fill low places. And I am bigger than a pond
7. I am very high and large()
8. I am low land between mountains and hills()
9. I am high but not as high as a mountain()
10. My body is formed when water fills low places, but I am smaller
than a lake() A B E G J

☐ Do book page no. 8,18,21,32,37 in your *Drawing Book*

☐ Draw & colour any two "Cartoon"

Subject: G.K.

- Learn and complete your book upto page no. 18.
- Prepare for July Unit Test.
- Perform these activities according to your roll no.:

Roll no. 1-10:

Prepare a poster / slogans on the theme Habits of hygiene.

Roll no. 11-20:

Prepare a poster / slogans on the theme Women Empowerment .

Roll no. 21-30:

Prepare a poster / slogan on the theme Animal Conservation.

Roll no. 31 and above:

Prepare a project report on the theme Yoga and its different asanas.

Worksheet

Ques Answer the following questions:

- Name the Largest River of the World.
- Write down full forms of ILO and FAO.
- On which date , Human Rights day is observed?
- Which is the annual tree plantation festival celebrated in India that was started in 1950 under pioneership of KM Munshi?
- Name the most populous country in world.
- Write full form of SAARC.
- On which date is World Kindness day celebrated?
- 8. What you must stop using to save our environment from degradation?
- 9. What is the dense mix of smoke and fog called that causes breathing issues?
- 10. Which trees yield a strong scented oil that is great remedy for cough and cold?
- 11. What is the common name for Crocus Sativus in India?
- 12. Which place is world's hottest place?
- 13. Which place is world's coldest place?
- 14. Name the insect who shed its skin four times before it becomes pupa?
- 15. Name the plant in India that is worshipped and is an excellent cure for cold and cough.

Note: Take a printout of the worksheet and paste it in your G.K. books.

Abacus Holiday Home Work

Class 5

Level 4 Students

Do page no. 27 to 30 in book 4 A by using Abacus Tool & Mentally.

Level 2 Students

Do page no. 23,24,27 & 28 in book 2A by using Abacus Tool & Mentally.

Level 1 Students

Do page no. 25 to 28 in Book 1 A by using Abacus Tool & Mentally.

Subject – Computer

- Do the activity according to Roll Number.
- Revise the syllabus that has been covered in the month of April and May,2023.
- Roll No. (1 To 10) By using colours and Write beautifully "Computer Virus Prevention Tips" on A3 size Sheet.
- Roll No.(11 to 20) Make a beautiful collage on the topic "History of Computers".
- Roll No.(21 to 30) Make a chart on the topic "Social Media Apps".
- Roll No.(31-till last) Make a decorative chart on the topic "Computer Lab Rules".